Searching for Diverse Software Engineering Solutions

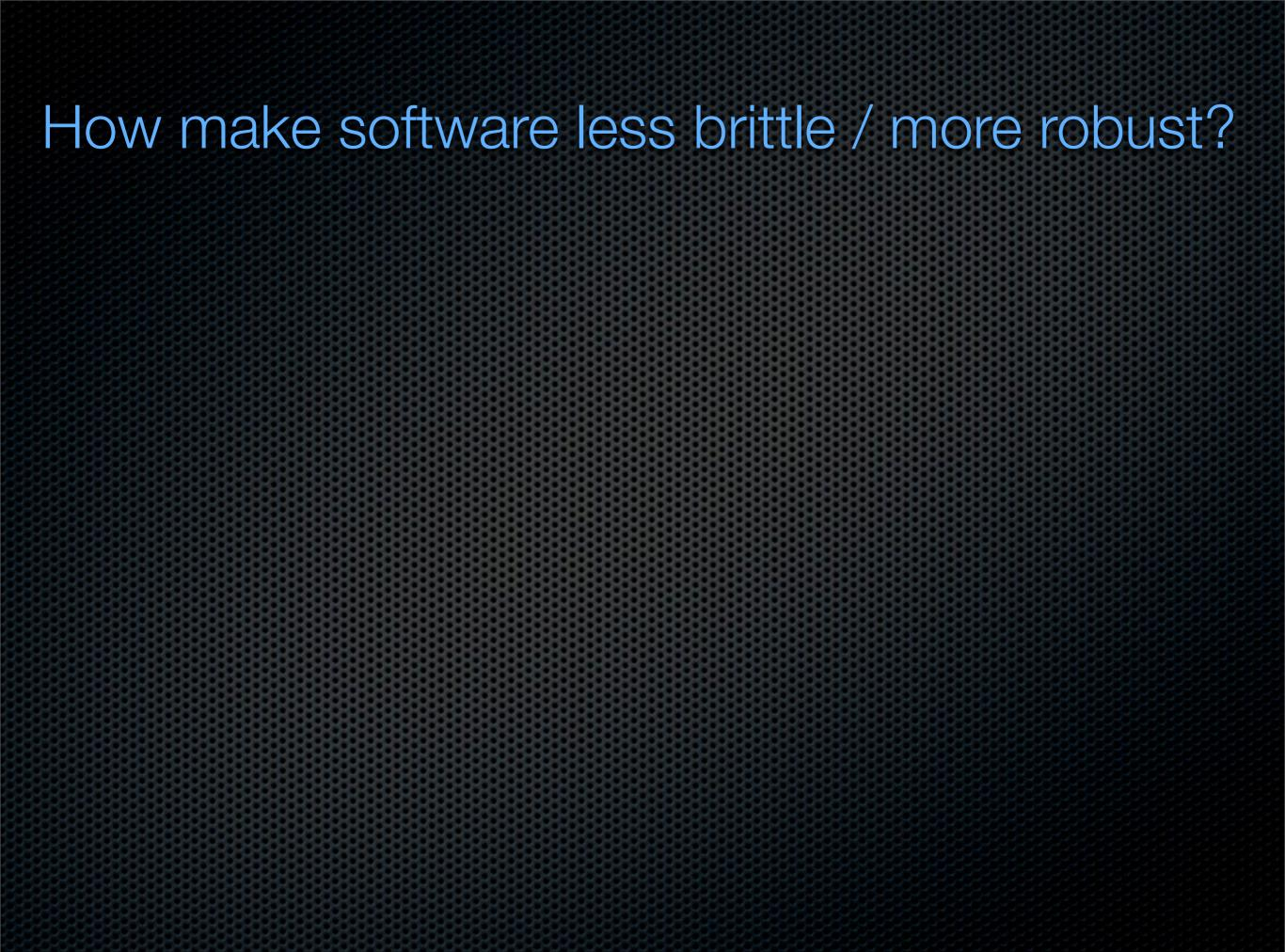
Robert Feldt, <u>robert.feldt@chalmers.se</u> 23rd of March 2012, COW18, London



HOSE Lab (<u>Human-fOcused SE</u>)

Division of Software Engineering

Chalmers Univ of Tech, Sweden



How make software less brittle / more robust?



Engineered Systems often brittle!

How make software less brittle / more robust?



Engineered Systems often brittle!



Biological Systems sometimes robust!

How make software less brittle / more robust?




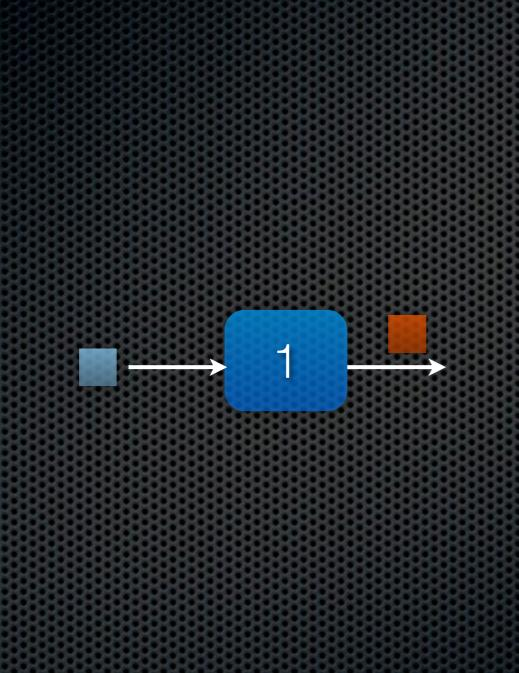
? -->

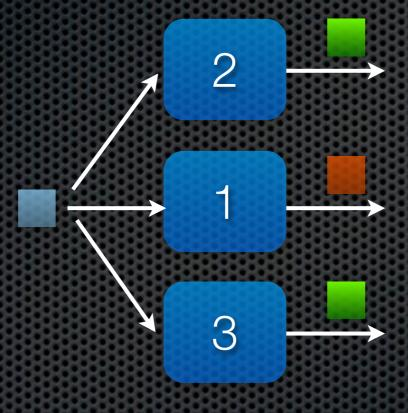


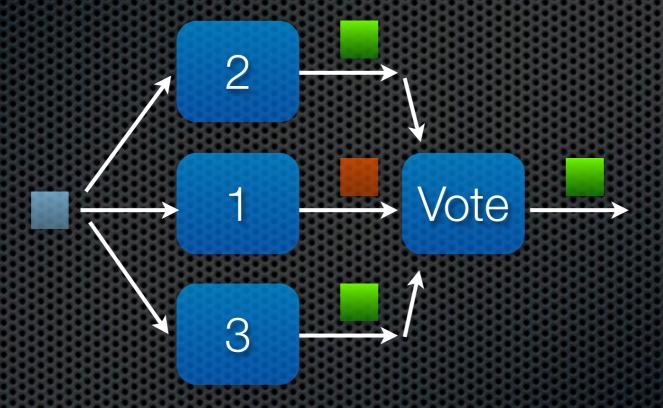
Engineered Systems often brittle!

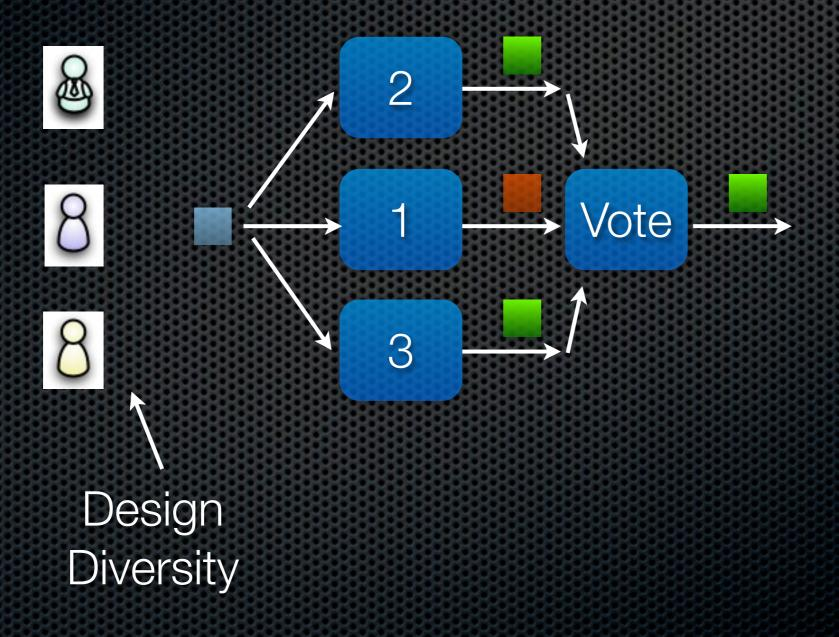
Biological Systems sometimes robust!

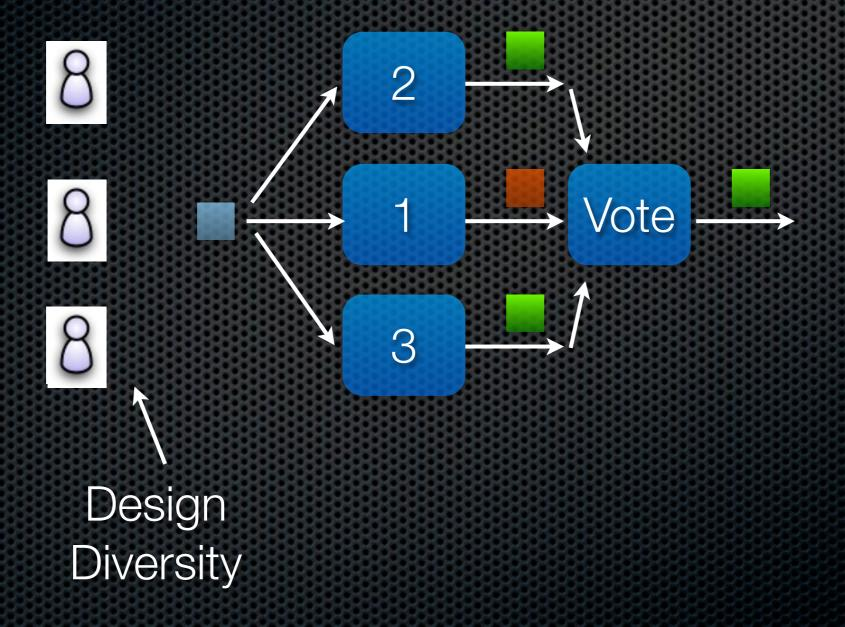


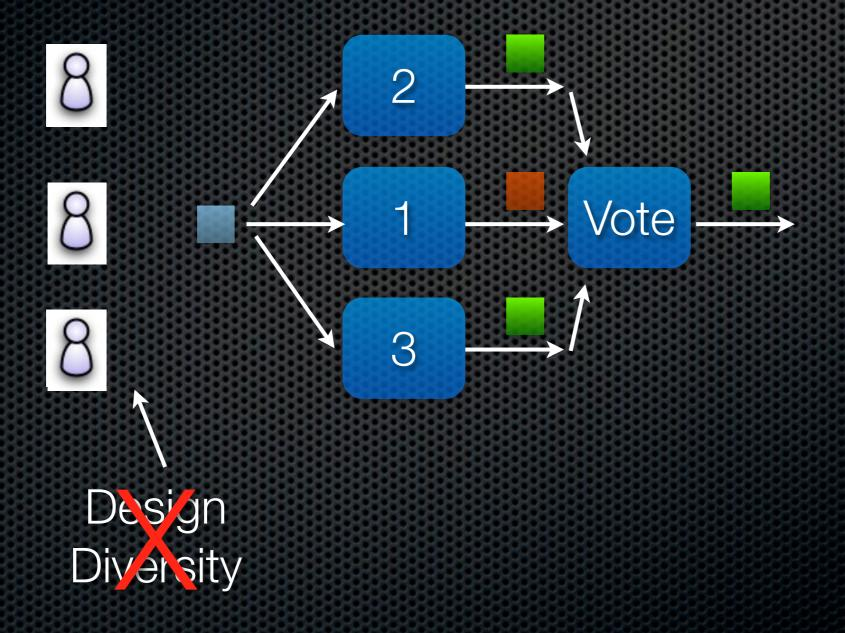


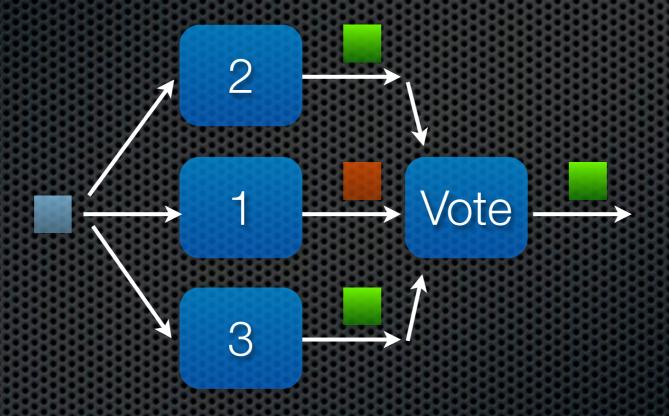




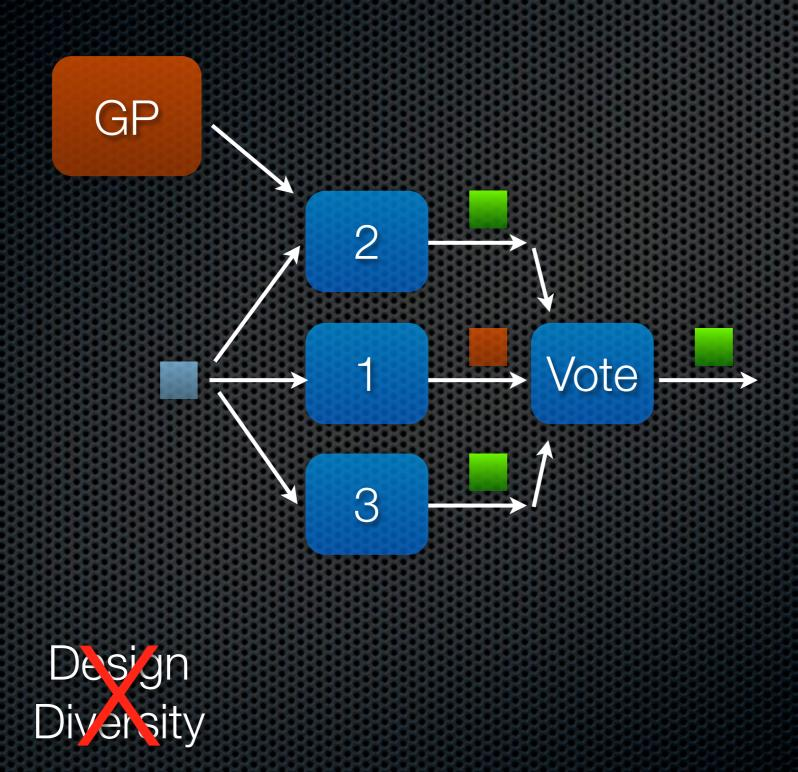















Generating diverse software versions with genetic programming: an experimental study

R.Feldt

Indexing terms: Design diversity, Fault tolerance, Genetic programming

Abstract: Software fault-tolerance schemes often employ multiple software versions developed to meet the same specification. If the versions fail independently of each other, they can be combined to give high levels of reliability. Although design diversity is a means to develop these versions, it has been questioned because it increases development costs and because

common-mode failures, i.e. several versions failing for the same input, and limit the diversity that can be achieved. Experimental research has shown that there are systems for which the independence assumption is not valid [2]. The strength of using design diversity has thus been questioned.

In [3], the term random diversity was proposed to denote the above scenario: generation of diversity is left to chance and arises from differences in the back-

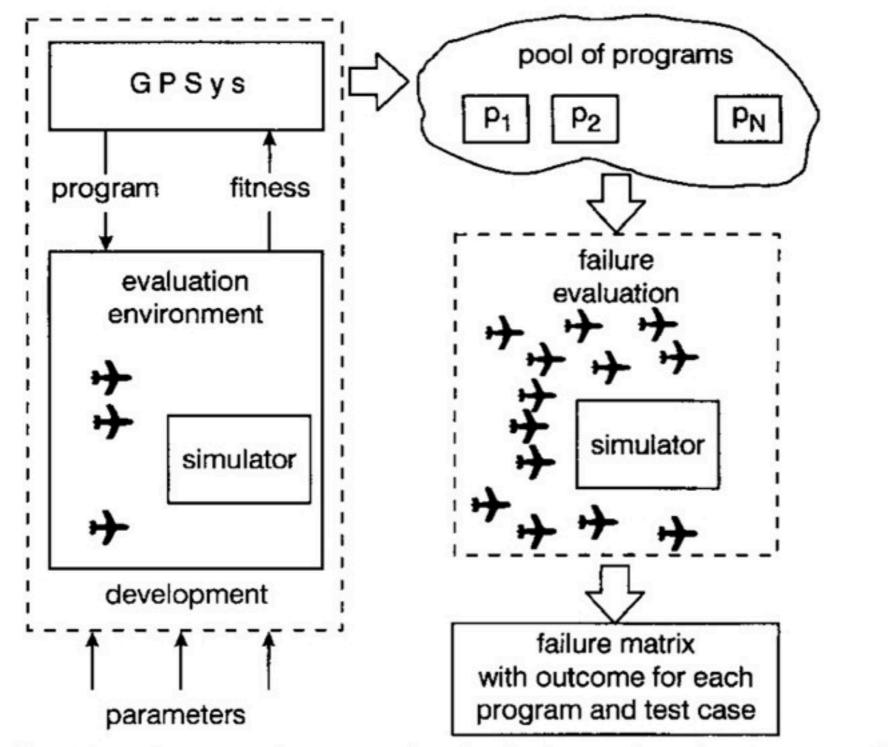
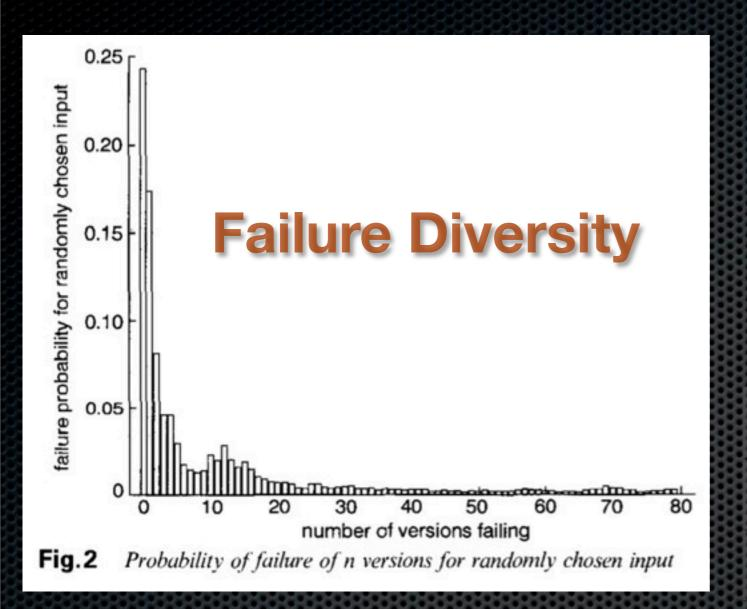


Fig.1 Experiment environment for developing and evaluating aircraft arrestment controllers

15 US Air Force - 99: Military Specification: Aircraft Arresting System BAK-12A/E32A; Portable, Rotary Friction, MIL-A-38202C, Notice 1, US Department of Defense, 1986

Factors	Levels	Type	Description	Anticipated effect/Motivation
A	-1	PSP	no effect.	for comparison of values during oraking
	1		the statement If, and operators LE, And and Not can be used in programs	
В	-1	PSP	no effect.	for oscillatory and/or damping behaviour
	1		the functions Sinus and Exp can be used in the programs	
С	-1	PSP	the average velocity, average retardation and index to current checkpoint can be used in programs	for structural diversity; average velocity and retardation are pre-calculated before they can be used in programs
	1		the angular velocity, current time since start of braking, previous angular velocity and time of previous checkpoint can be used in programs	
D	-1	PSP	programs cannot use any subroutines	For greater program complexity without
	1		two subroutines (automatically defined functions) can be used in program; they are evolved in same manner as rest of program	need for one long program
E	-1	EP	maximum penalty on retardation failure criterion is 1000.0	force programs to find solutions that
1			maximum penalty on retardation failure criterion is 2000.0.	solve retardation criterion with higher priority than other criteria
F	-1	EP	linear penalties are not used	without linear penalties, fitness only expresses 'amount' of failure; performance on non-failure aspects is not measured
	1		linear penalties are used, and maximum penalty of 30.0 is assigned to each failure criterion	
G	-1	EP	25 test cases uniformly spread over range of possible values for mass and velocity are used to evaluate fitness during evolution	uniform spreading of test cases 's amples all parts of possible input cases; random spreading can give both easier ard more difficult test cases
	1		25 test cases chosen randomly for each run of the GP system are used to evaluate fitness during evolution	
Н	-1	SP	probability of mutation is 0.05	initial experiments indicated that high values might be beneficial
	1		probability of mutation is 0.6	

Factors	Levels	Type	Description	Anticipated effect/Motivation	
A	-1	PSP	no effect.	for comparison of values during oraking	
	1		the statement If, and operators LE, And and Not can be used in programs		
В	-1	PSP	no effect.	for oscillatory and/or damping behaviour	
	1		the functions Sinus and Exp can be used in the programs		
С	-1	PSP	the average velocity, average retardation and index to current checkpoint can be used in programs	for structural diversity; average velocity and retardation are pre-calculated before	
	1		the angular velocity, current time since start of braking, previous angular velocity and time of previous checkpoint can be used in programs	they can be used in programs	
D	-1	PSP	programs cannot use any subroutines	For greater program complexity without need for one long program	
	1		two subroutines (automatically defined functions) can be used in program; they are evolved in same manner as rest of program		
E	-1	EP	maximum penalty on retardation failure criterion is 1000.0	force programs to find solutions that	
	1		maximum penalty on retardation failure criterion is 2000.0.	solve retardation criterion with higher priority than other criteria	
F	-1	EP	linear penalties are not used	without linear penalties, fitness only	
	1		linear penalties are used, and maximum penalty of 30.0 is assigned to each failure criterion	expresses 'amount' of failure; performance on non-failure aspects is not measured	
G	-1	EP	25 test cases uniformly spread over range of possible values for mass and velocity are used to evaluate fitness during evolution	uniform spreading of test cases 'samples all parts of possible input cases; random spreading can give both easier ard more difficult test cases	
	1		25 test cases chosen randomly for each run of the GP system are used to evaluate fitness during evolution		
Н	-1	SP	probability of mutation is 0.05	initial experiments indicated that high values might be beneficial	
	1		probability of mutation is 0.6		



# test cases	# failing programs
0	0
22	79
24	78

Structural Diversity

Size Statistic	Value
Max	459
Average	100.2
Min	17



Pair-wise Failure
Diversity between
Programs

Statistic	All	Top 10
Min correlation	-0.21	0.55
Max Distinct failures	98.9%	59.7%

Pair-wise Failure
Diversity between
Programs

Pair-wise Failure
Diversity between
Methods

Statistic	All	Top 10
Min correlation	-0.21	0.55
Max Distinct failures	98.9%	59.7%

Most are high, 11 below 0.20, and 2 negative (but they are worst)

Pair-wise Failure
Diversity between
Programs

Pair-wise Failure
Diversity between
Methods

Failure Diversity
Inter-Method vs
Intra-Method

Statistic	All	Top 10
Min correlation	-0.21	0.55
Max Distinct failures	98.9%	59.7%

Most are high, 11 below 0.20, and 2 negative (but they are worst)

Inter-Method Diversity higher (p<10^-10)

Pair-wise Failure
Diversity between
Programs

Statistic	All	Top 10
Min correlation	-0.21	0.55
Max Distinct failures	98.9%	59.7%

Pair-wise Failure
Diversity between
Methods

Most are high, 11 below 0.20, and 2 negative (but they are worst)

Failure Diversity
Inter-Method vs
Intra-Method

Inter-Method Diversity higher (p<10^-10)

34% of all 3VP voters (worst case) improved, best was -20%

Diversity Prediction Theorem [Page2007]:

Crowd error = Average Individual Error - Diversity among Individuals

Diversity Prediction Theorem [Page2007]:

Crowd error = Average Individual Error - Diversity among Individuals

Diversity trumps Ability [Hong&Page2004]:

Random group of solvers often outperform a group of best solvers

Diversity Prediction Theorem [Page2007]:

Crowd error = Average Individual Error - Diversity among Individuals

Diversity trumps Ability [Hong&Page2004]: Random group of solvers often outperform a group of best solvers

Logic:

Ideal group = High ability & Diverse
But: Larger pool of solvers => Best solvers more similar =>
Highest-ability solvers are not diverse
Group size matters:

Too small => Random solvers overlap, Too large => Best solvers can differ

Diversity Prediction Theorem [Page2007]:

Crowd error = Average Individual Error - Diversity among Individuals

Diversity trumps Ability [Hong&Page2004]: Random group of solvers often outperform a group of best solvers

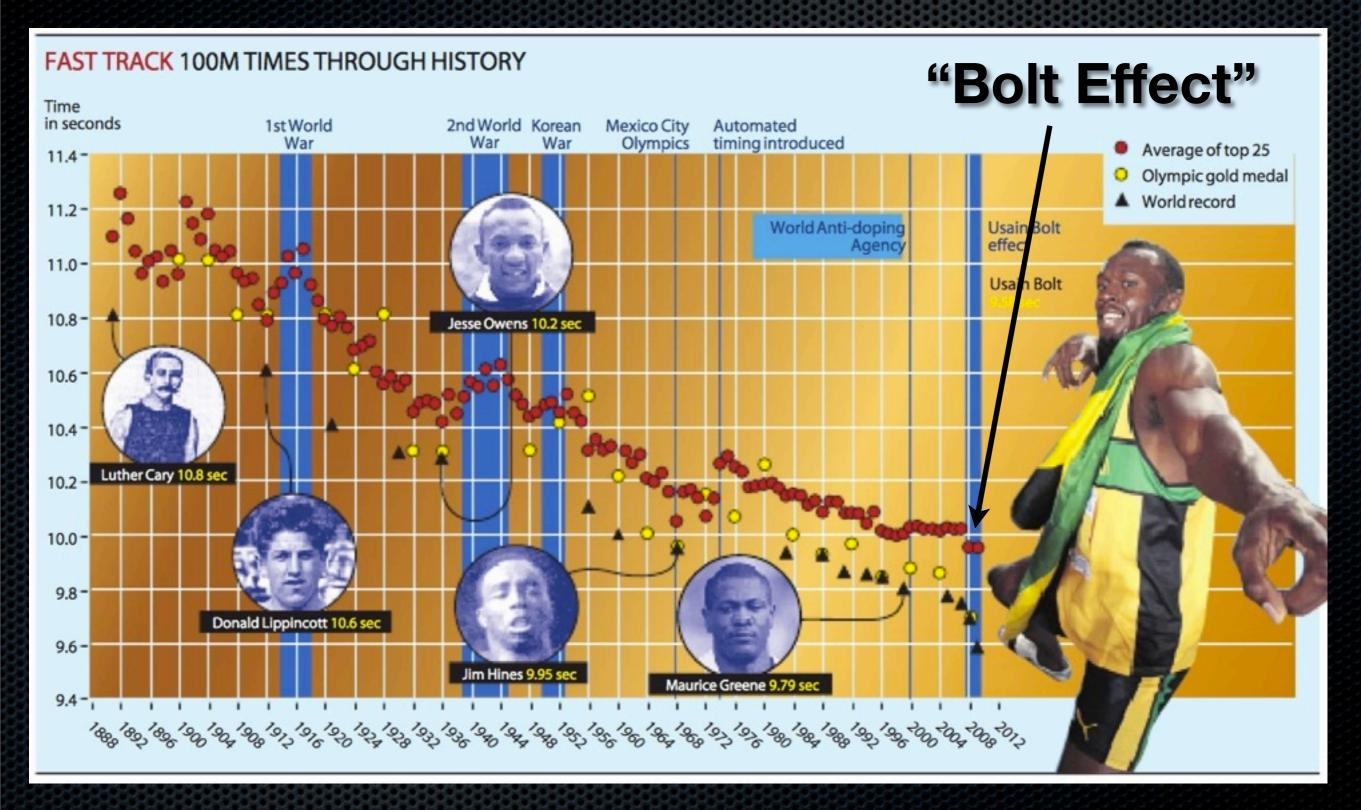
Logic:

Ideal group = High ability & Diverse
But: Larger pool of solvers => Best solvers more similar =>
Highest-ability solvers are not diverse
Group size matters:

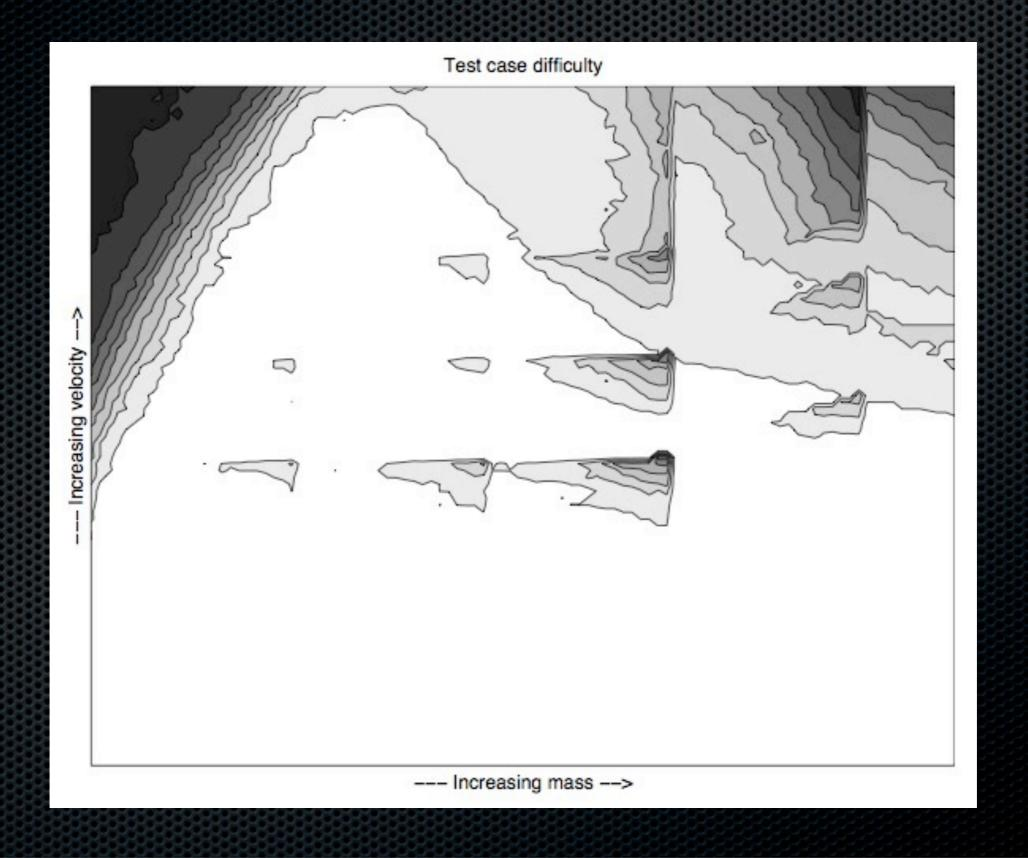
Too small => Random solvers overlap, Too large => Best solvers can differ

BUT, disregards Communication and Learning

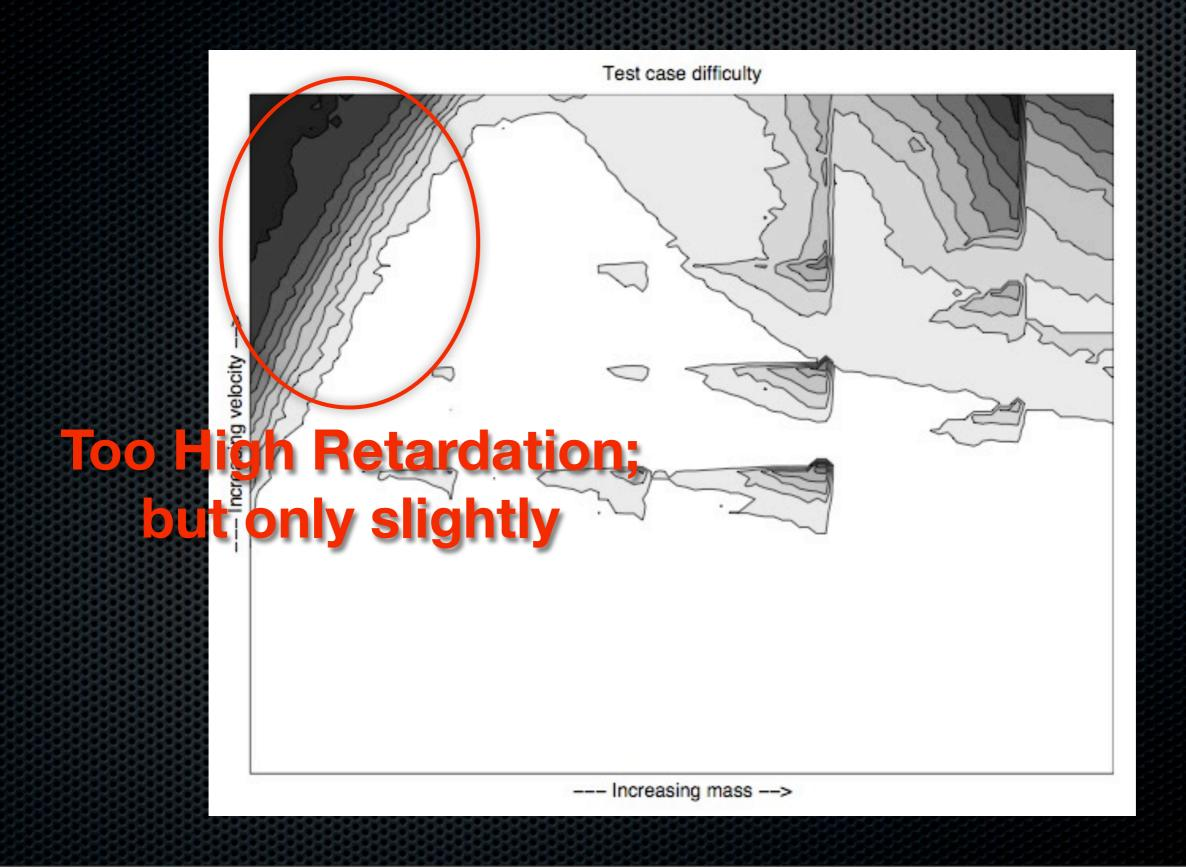
But Diversity is not a simple concept...

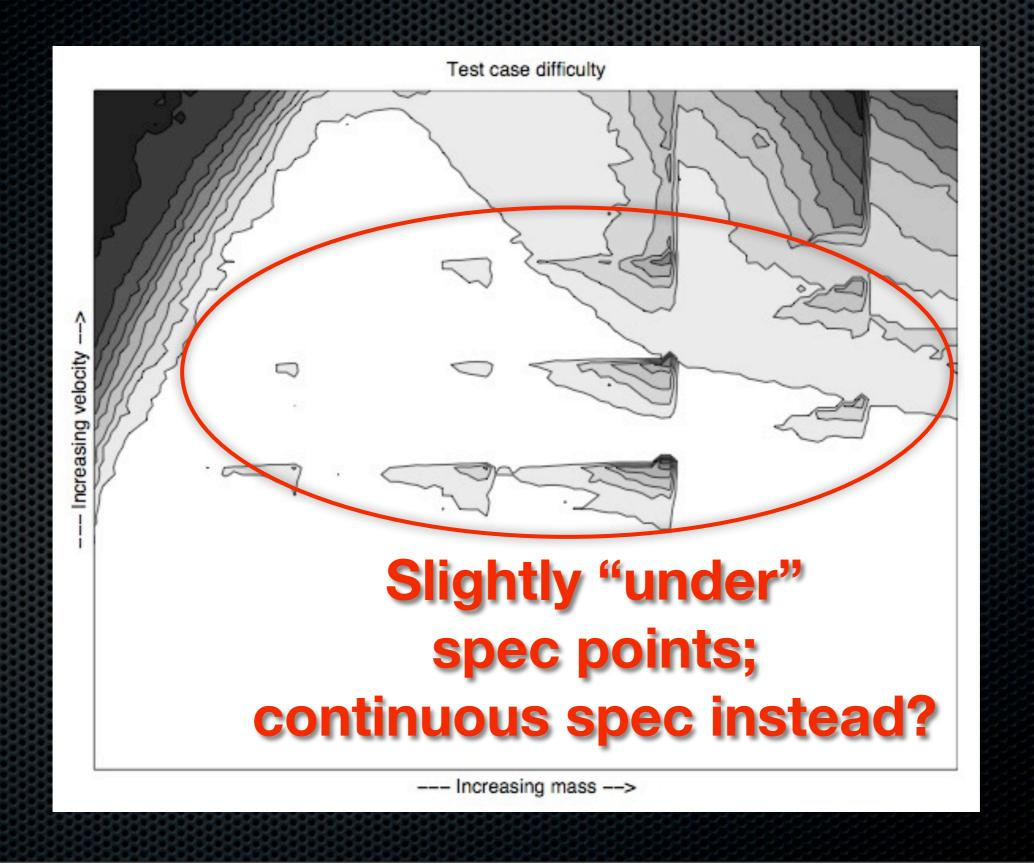


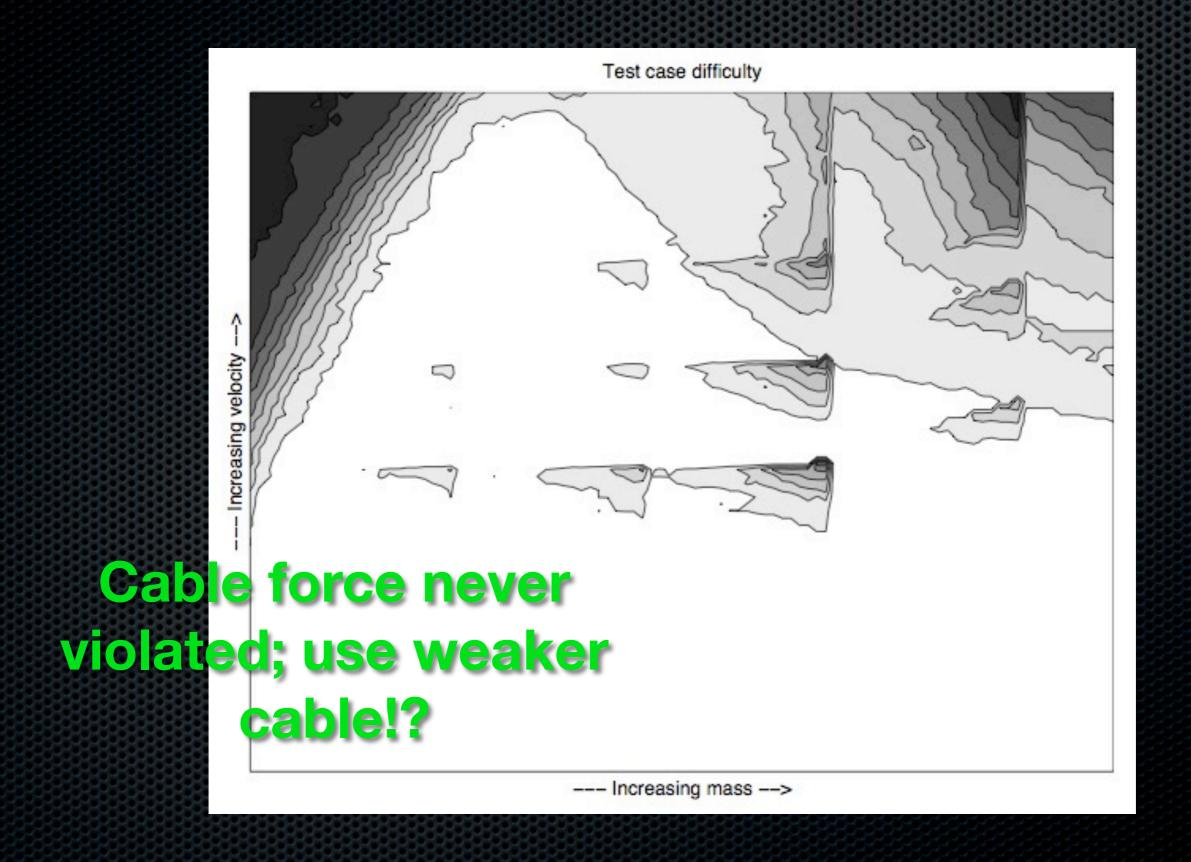
[The Indepedent, March 23 2012]

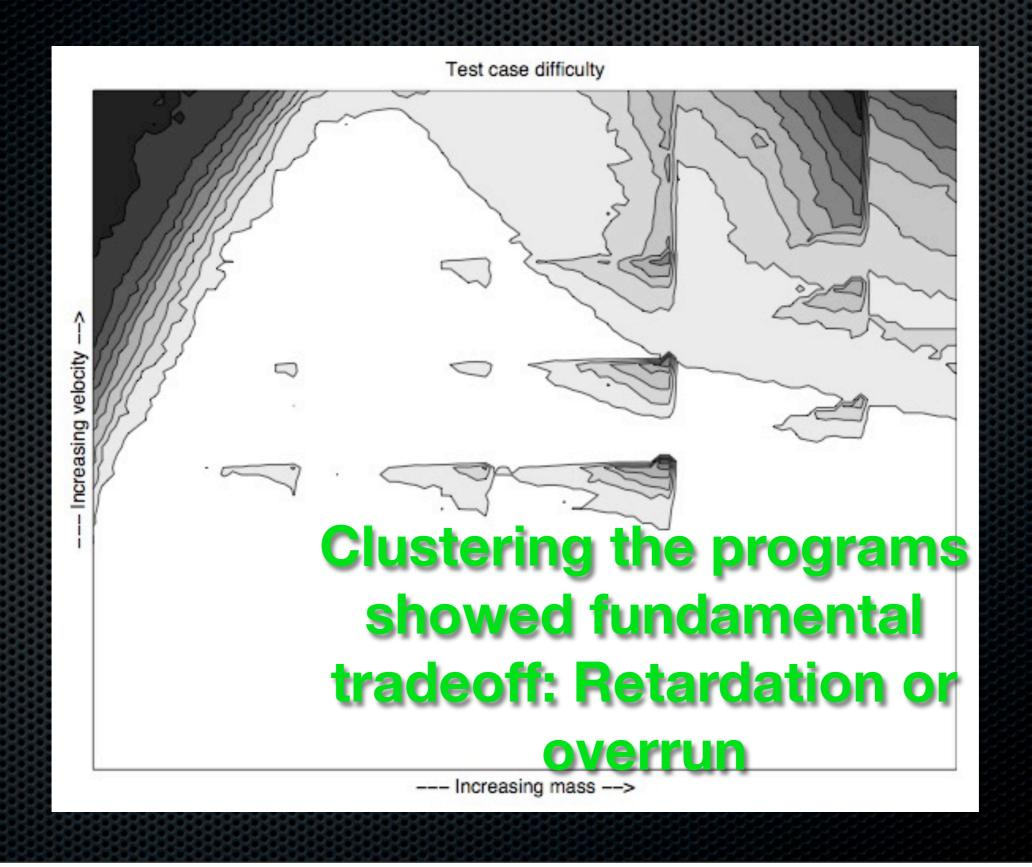














Small target application

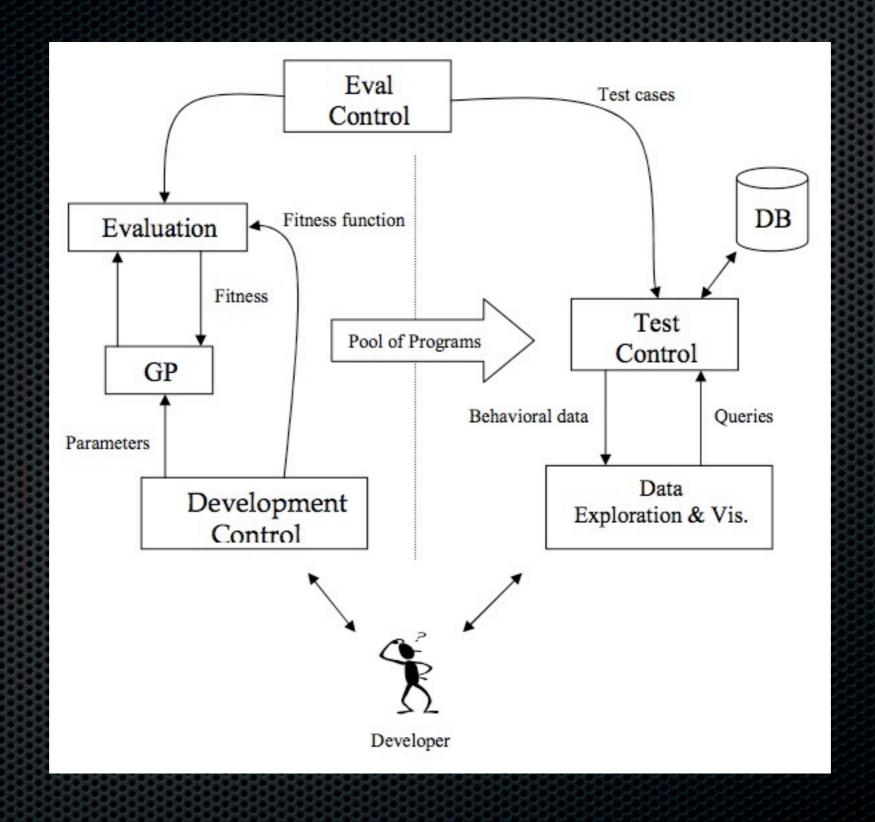
- Small target application
- Few requirements

- Small target application
- Few requirements
- Low-dimensional input space

- Small target application
- Few requirements
- Low-dimensional input space
- Existing simulator; typically not available in early phases

- Small target application
- Few requirements
- Low-dimensional input space
- Existing simulator; typically not available in early phases
- Fundamental assumption: SB AutoProgramming fail in similar ways to human programmers

Generalization: Search-Based SW Prg Exploration



Questions?

robert.feldt@chalmers.se

http://www.cse.chalmers.se/~feldt/